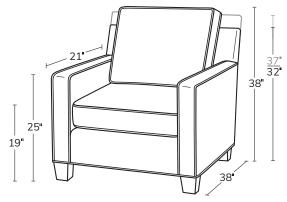
CUSTOM CHOICES

We make creating furniture in fabric or leather simple. In five easy steps you select your depth, frame, arm, cushion and base styles. Our skilled craftspeople will bring your design to life in short order.

STEP 1

SELECT DEPTH

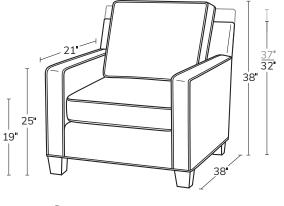


BACK RAIL HEIGHTS: A 32" back rail is standard. Increase the back rail height to 37" for no charge. Simply

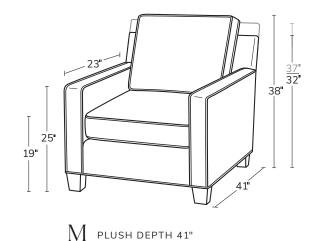
STEP 2

SELECT STYLE

See reverse side for options



S STANDARD DEPTH 38"



option high back rail.

STEP 3 SELECT ARM & **SEAT CUSHION**





7" WIDE



5" WIDE 5" WIDE



TT track-t



 WF wide track 8" WIDE



 WT wide track-t 8" WIDE



KF KEY 8" WIDE (CHAIR 7")



KT KEY-T 8" WIDE (CHAIR 7")



RF ROLLED 8" WIDE (CHAIR 7")



RT ROLLED-T 8" WIDE (CHAIR 7")



SF sock 8" WIDE (CHAIR 7")



ST sock-t 8" WIDE (CHAIR 7")

Standard Cushion: Spring Down seat with self welt

NOTE: Arm choice determines overall width (see reverse side)



NF NOTCHED 5" WIDE



EF ENGLISH 6" WIDE



E'T ENGLISH-T 6" WIDE



PF PLEATED 8" WIDE (CHAIR 7")



PT PLEATED-T 8" WIDE (CHAIR 7")

STEP 4

SELECT BACK CUSHION

Standard Cushion: Blend Down back with self welt



SQUARE BOXED-T



2 SQUARE BOXED



3 ROUND BOXED-T



4 KNIFE EDGE-T



6 BED PILLOW

STEP 5

SELECT BASE



A TAPERED LEG 3" HIGH



B TALL TAPERED LEG



C BLOCK LEG



D LARGE BLOCK LEG 2" HIGH, 8" WIDE



F FLUTED LEG 2" HIGH, 6" WIDE



F LARGE FLUTED LEG 2" HIGH, 8" WIDE

Standard Finish: Sussex

NOTE: Sleepers not available with base B or H (see reverse side)



G bun foot 3" HIGH



H TURNED LEG 5" HIGH

Sofa Shown SO2-TF2B



| UPHOLSTERED BASE

ISB SWIVEL



| KICK PLEAT SKIRT JSB SWIVEL BASE



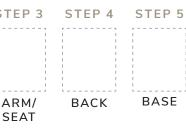
SKIRT KSB SWIVEL

YOUR CUSTOM CHOICES STYLE NUMBER



DEPTH









S standard depth 38", 02 two cushion sofa, TF track arm, 2 square boxed back, B tall tapered leg Complementary options shown: Contrasting fabric on throw pillows, simple seam in lieu of all welt and Ash finish

CUSTOM CHOICES

STEP 2

SELECT STYLE S Standard depth 38" dimensions and 19" pillows shown in **BLACK** OVERALL **D**38 **H**38 INSIDE **D**21 ARM **H**25

All pillows are 19" x 19" and standard with self welt.

 $\,\,$ Plush depth 41" dimensions and extra 19" pillows shown in GRAY OVERALL **D**41 **H**38 INSIDE **D**23 ARM **H**25

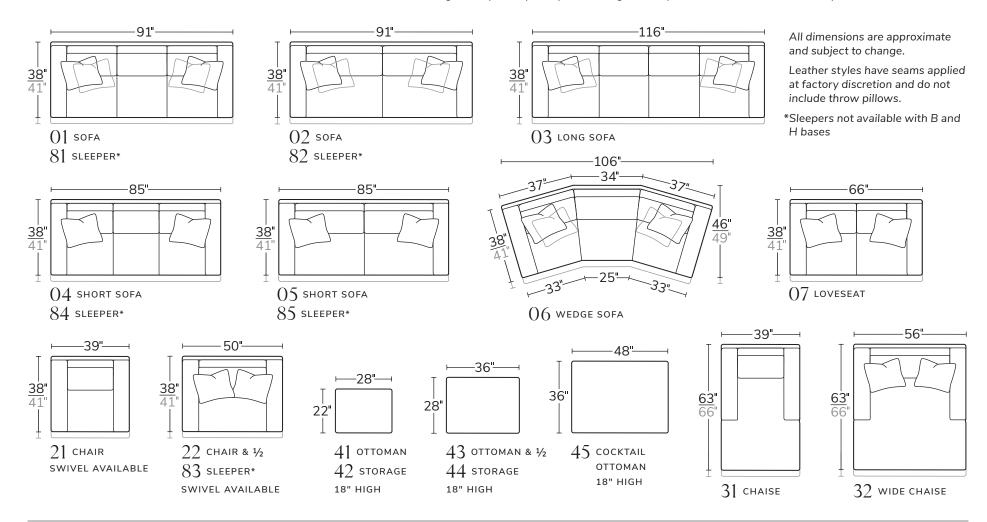
and panels of cap, key and rolled arms for a charge.

See price list for additional options and pricing.

SCALE 1/4" = 1"

FURNITURE STYLES

Drawings are based on an 8" wide track arm and also apply to key, pleated, rolled and sock arm styles, except the 21 chair which is 2" less. Please deduct from the width of the following arm styles: cap - 1" per arm; English -2" per arm; notched and track -3" per arm.

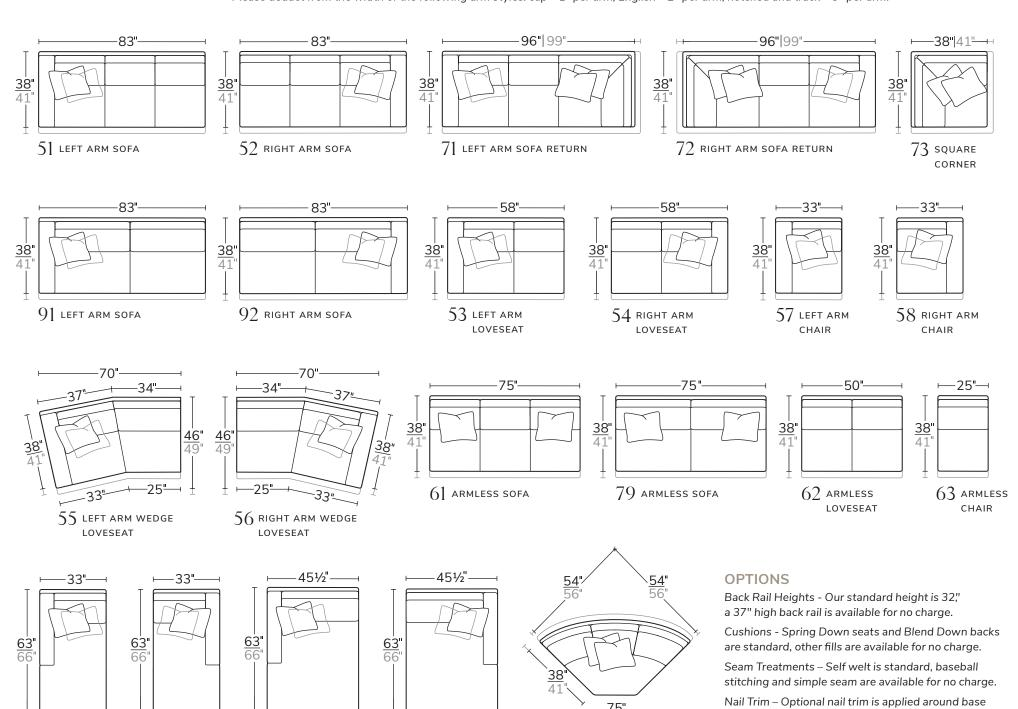


SECTIONAL STYLES

59 LEFT ARM

CHAISE

Drawings are based on an 8" wide track arm and also apply to key, pleated, rolled and sock arm styles. Please deduct from the width of the following arm styles: cap - 1" per arm; English - 2" per arm; notched and track - 3" per arm.



78 right arm

WIDE CHAISE

74 CURVED CORNER

77 LEFT ARM

WIDE CHAISE

60 RIGHT ARM

CHAISE